

# SATA HDD DOCKING STATION



User Manual

(DA-70542-1)

#### Introduction

DA-70542-1 is a multi-function SATA hard disk docking station, useable with one 2.5" or one 3.5" SATA hard disk. e-SATA and USB port can be used at the same time, therefore, you can use more USB devices without losing any speed.

## **Features**

- Supports standard SATA HDD's 2.5 and 3.5
- Data transfer rate up to 480Mbps USB 2.0
- Compatible with SATA I, SATA II data transfer speed up to 3Gbps
- With USB and eSATA connection ports
- Simple and easy installation and use of HDD's
- Supports Plug and Play and hot-swappable
- Power indicator LED
- One touch backup function
- 2-port USB 2.0 HUB
- Supports Operating Systems:
   Windows 7/ XP/ Vista, Mac OS 10.x, Linux

## **Package Contents**

Docking Station

Power Adaptor 12V/2A

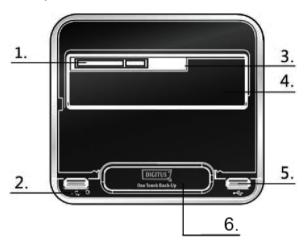
USB connection cable x 1

e-SATA connection cable x 1

User Manual x 1

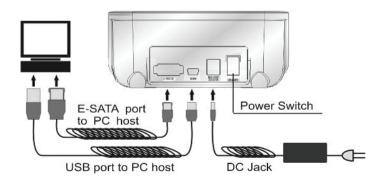
# **Hardware Installation**

# **★** Top



- 1. SATA connector
- 3. For 2.5" HDD
- 5. Hi-speed USB 2.0 HUB
- 2. Power LED
- 4. For 3.5" HDD
- 6. One Touch Backup function

## **★** Back



## **★** HDD Installation

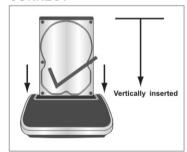


Install 2.5" HDD

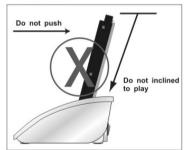


Install 3.5"HDD

#### CORRECT



### INCORRECT



When using the e-SATA port to connect PC, please pay attention to the instruction as below. If can't read the e-SATA port automatically, please follow

the below path to search for new HDD

Start → Control Panel → Administrative Tool → Computer Management → Device

Manager → Scan for hardware changes → Disk Drives